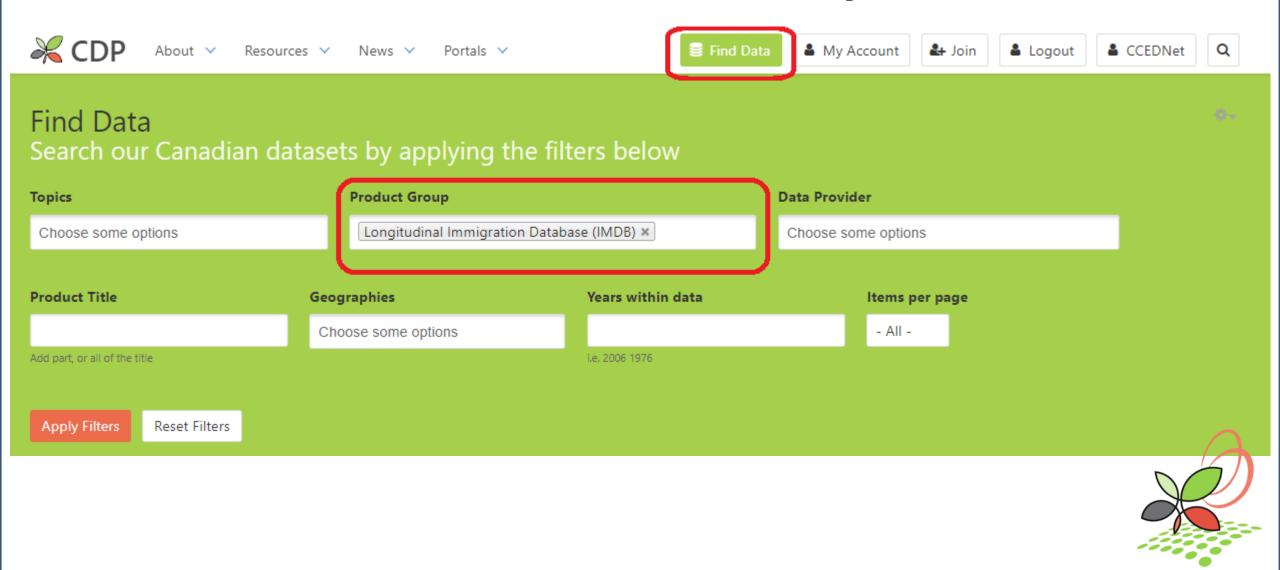
Longitudinal Immigration Database (IMDB) CDP catalogue offerings

September 27th, 2022



Where members can find IMDB products



What IMDB products are available?

- Four IMDB tables in the catalogue
 - different geographic levels
 - different tax years
- Two sets of tables
 - 'Standard' IMDB tables
 - IMDB tables with ICARE^{*} data (Settlement Services Data Module)
- Each set contains a table on
 - Economic outcomes
 - Mobility
- * ICARE = Immigration Contribution Agreement Reporting Environment

landing_group: (1980:1989) profile_sett: Total - settle				
	Measures	Total - Number	Incidence of	Incider
res_geo	6	of filers 🚯	Social ass	Employ
Guelph-Wellington Local Immigration Partnership		3,985	6.4	
Greater Toronto and Hamilton Local Immigration Partnership		310,525	11.7	
Halton Newcomer Strategy		14,575	5.1	
Hamilton Immigration Partnership		12,985	12.6	
Huron County Local Immigration Partnership (Perth County)		605	5.8	
Huron County Local Immigration Partnership (Huron County)		405	6.2	
Kingston Immigration Partnership		1,455	7.9	
London & Middlesex Local Immigration Partnership		9,795	11.6	
Niagara Local Immigration Partnership		5,945	9.7	
North Bay Local Immigration Partnership		235	6.4	
Northwestern Local Immigration Partnership		1,275	5.1	
Ottawa Local Immigration Partnership		20,050	12.0	
Oxford Local Immigration Partnership		1,140	6.6	
Peel Newcomer Strategy Group		75,965	9.5	
Peterborough Immigration Partnership		1,005	6.0	
Quinte Local Immigration Partnership		1,190	9.2	
Renfrew & Lanark County Local Immigration Partnership		895	6.7	
Sarnia-Lambton Local Immigration Partnership		1,115	7.2	
Sault Ste. Marie Local Immigration Partnership		570	7.9	
Simcoe County Local Immigration Partnership		6,165	6.2	
St. Lawrence-Rideau Immigration Partnership		610	7.4	
St. Thomas-Elgin Local Immigration Partnership		1,070	12.1	
Greater Sudbury Local Immigration Partnership		575	6.1	
Timmins Local Immigration Partnership		155	0.0	
Toronto Newcomer Strategy		132,245	15.9	
Waterloo Region Immigration Partnership		13,370	9.4	
Windsor Essex Local Immigration Partnership		8,005	13.4	
York Region Local Immigration Partnership		57,695	7.9	
Grey Bruce		1,060	6.1	\frown



'Standard' IMDB tables dimensions

- Admission Year
- Tax Year
- Age and Sex
- Admission Category (family sponsored, economic, refugee)
- Profile (Knowledge of Official Languages, World Area of Birth, Citizenship/pre-admission experience)

can cross-tabulate these dimensions with each other and with either:

- Economic measures (incidence of social assistance, employment earnings, employment insurance, median income...)
 OR
- Mobility measures (in-migration, out-migration, retention rate...)

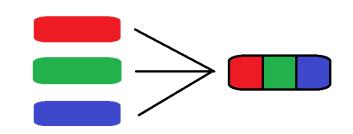


ICARE IMDB tables dimensions

- Admission Year
- Tax Year
- Age and Sex
- Admission Category and World Area of Birth
- Settlement services received

can cross-tabulate these dimensions with each other and with either:

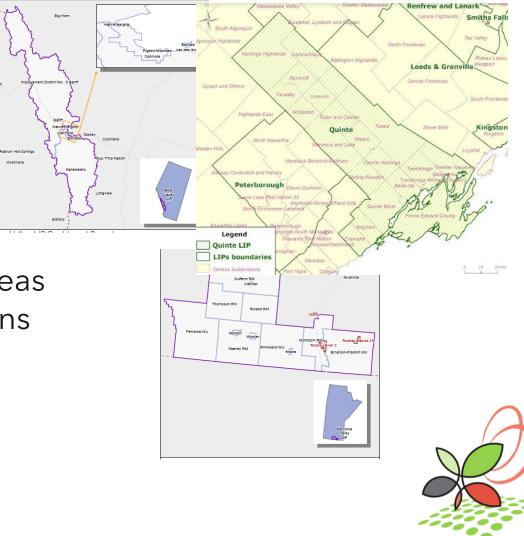
- Economic measures (incidence of social assistance, employment earnings, employment insurance, median income...)
 OR
- Mobility measures (in-migration, out-migration, retention rate...)





IMDB tables - Geography and Universe

- Geography
 - Census Divisions (CD)
 - Census Subdivisions (CSD)
 - LIP custom geographies
- LIP custom geographies
 - represent LIP service areas and study areas
 - e.g., aggregations of Census Subdivisions
- Universe
 - Immigrant taxfilers aged 15+



Questions? Get in touch!

information@communitydata.ca

